REVISION : A0

PAGE : 1 OF 6

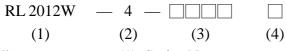
DI ECHTCATION FOR ALL ROVAL

1. Scope

This specification applies to 1.2mm x 2.0mm size 1/2W, fixed metal foil with ceramic carrier current sensing resistors used in electronic equipment.

1/2W, 0805 Low Resistance Chip Resistor (Lead / Halogen free)

2. Type Designation



Where

- (1) Series No.
- (2) Power rating

$$4 = 1/2W$$

(3) Resistance value:

For example-

$$R005 = 0.005 \Omega$$

(4) Resistance tolerance:

$$F = \pm 1\%$$

$$G = \pm 2\%$$

$$J = \pm 5\%$$

3. Construction and Physical Dimensions

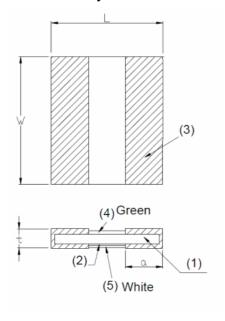


Figure 1. Structure (No mark)

Code Letter	Dimensions (mm)	
L	2.15 ± 0.20	
W	1.25 ± 0.20	
t	0.75 ± 0.20	
a	0.35 ± 0.20	

NOTE:

(1) Substrate: Alumina 96%
(2) Resistor: Cu alloy
(3) Terminals: Sn (on Cu)

(4) Marking: Heat resistive epoxy resin(Green)(5) Protection coat: Heat resistive epoxy resin(White)

REVISION : A0

PAGE : 2 OF 6

4. Ratings

4-1 Specification

Power Rating*	1/2 W	
Resistance Range	$5~\mathrm{m}\Omega$	10~30 mΩ
Temperature Coefficient of Resistance	±150ppm/°C	±100ppm/°C
Resistance Tolerance	±1%, ±2%, ±5%	

Note*:

Power rating is based on continuous full load operation at rated ambient temperature of 70° C. For resistors operated at ambient temperature in excess of 70° C, the maximum load shall be derated in accordance with the following curve.

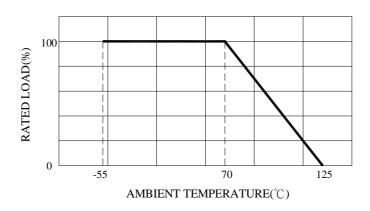


Figure 2. : Power Temperature Derating Curve

4-2 Rated Voltage

The rated voltage shall be determined by the following expression.

$$V = \sqrt{P \times R}$$
 Where V : Rated voltage (V)

R: Nominal resistance value (Ω)

P: Rated dissipation (W)

4-3 Operating and Storage Temperature Range



REVISION : A0
PAGE : 3 OF 6

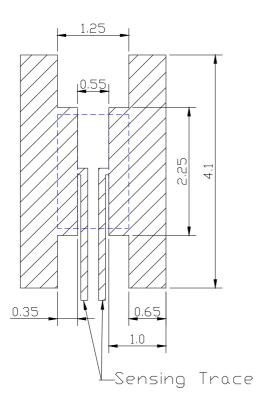
SPECIFICATION FOR APPROVAL

Test Item	Condition of Test	Requirements
Short Time Overload	2.5 * Rated power for 5 seconds Refer to JIS C 5201-1 4.13	$\Delta R:\pm 1.0\%$ Without significant damage by flashover (spark, arching), burning or breakdown etc.
Thermal Shock	-55 ~125°C 5 cycles, 15 min at each extreme condition Refer to JIS C 5201-1 4.19	$\Delta R: \pm 1.0\%$ Without distinct damage in appearance
Low Temperature Storage	Kept at -55°C, 1,000 hours Refer to JIS C 5201-1 4.23.4	ΔR: ± 1.0% Without distinct damage in appearance
High Temperature Exposure	Kept at 125°C for 1,000 hours Refer to JIS C 5201-1 4.23.2	ΔR: ± 1.0% Without distinct damage in appearance
Solderability	Temperature of Solder: $245 \pm 5^{\circ}$ C Immersion Duration: 2 ± 0.5 second Refer to JIS C 5201-1 4.17	Uniform coating of solder cover minimum of 95% surface being immersed
Resistance to Soldering Heat	Dipped into solder at $270 \pm 5^{\circ}$ C for 10 ± 1 seconds Refer to JIS C 5201-1 4.18	$\Delta R: \pm 1.0\%$ Without distinct deformation in appearance
Load Life	Rated voltage for 1.5 hours followed by a pause 0.5 hour at $70 \pm 2^{\circ}$ C. Cycle repeated 1000 hours Refer to JIS C 5201-1 4.25	$\Delta R: \pm 1.0\%$ Without distinct damage in appearance
Damp Heat with Load	40 ± 2°C with relative humidity 90% to 95%. D.C. rated voltage for 1.5 hours ON and 30 minutes OFF. Cycle repeated 1,000 hours Refer to JIS C 5201-1 4.24	$\Delta R:\pm 1.0\%$ Without distinct damage in appearance
Bending Test	Glass-Epoxy board thickness: 1.6mm Bending width: 2mm Between the fulcrums: 90mm Refer to JIS C 5201-1 4.33	$\Delta R:\pm 0.5\%$ Without mechanical damage such as break

REVISION : A0

PAGE : 4 OF 6

6. Recommended Solder Pad Dimensions



Note: We recommend there is no circuit design between pads to avoid circuit short

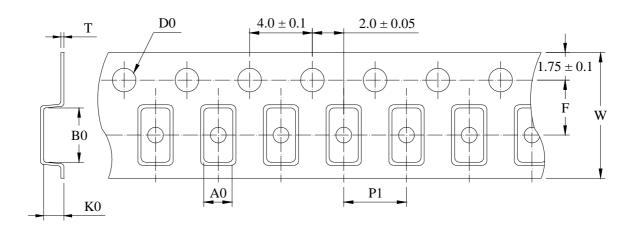
REVISION : A0

PAGE : 5 OF 6

7. Packaging

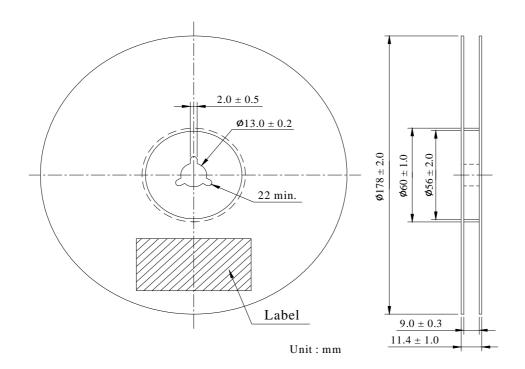
7-1 Dimensions

7-1-1 Tape packaging dimensions



A0	1.65 ± 0.10	F	3.50 ± 0.05
В0	2.35 ± 0.10	P1	4.00 ± 0.10
T	0.20 ± 0.10	W	8.00 ± 0.30
K0	1.05 ± 0.10	D0	$\phi \ 1.55 \pm 0.05$

7-1-2 Reel Dimensions



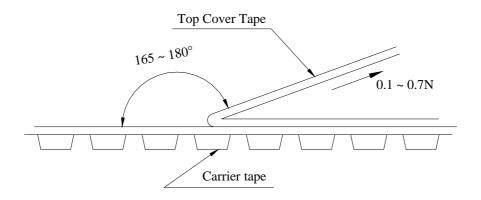
REVISION : A0

PAGE: 6 OF 6

7-2 Peel force of top cover tape

The peel speed shall be about 300 mm / min.

The peel force of top cover tape shall be between 0.1 to 0.7 N.



7-3 Numbers of taping

4,000 pieces / reel

7-4 Label marking

The following items shall be marked on the reel.

- (1) Type designation
- (2) Quantity
- (3) Manufacturing date code
- (4) Manufacturer's name
- (5) The country of origin