

## Medical Filter

#### **GE Series** IEC INLET FILTERS

PRODUCT TYPE	EG3EM EG3QM EG3UM	NG3EM NG3QM NG3UM	NG3EM(H) NG3QM(H) NG3UM(H)	20GEEG3EM	20GENG3EM
PICTURE					
CURRENT RATING	1/3/6/10 A	3/6/10 A	3/6/10 A	20 A	20 A

### KE / KEN Series HIGH PERFORMANCE IEC INLET / SNAP-IN FILTERS ------

	PRODUCT TYPE	G3EAM/G3SAM	W3EAM/W3SAM	G3EAM/G3SAM	W3EAM/W3SAM
•	PICTURE				
	CURRENT RATING	3/8(6)/10A	3/8(6)/10A	3/8(6)/10A	3/8(6)/10A

# BE Series SWITCH / DUAL-FUSE IEC INLET FILTERS



## TDP Series 3-PHASE 3-WIRE PLASTIC CASE FILTERS



## NB Series POWER ENTRY MODULE FILTERS



SB3M	SB4M
3/4/6/10 A	3/4/6/10 A

#### SE Series 2-STAGE IEC CONNECTOR FILTERS

PRODUCT TYPE	SEEG3SM
PICTURE	1
CURRENT RATING	3/6/10/13/15 A


## DC Series 2-STAGE HIGH PERFORMANCE FILTERS --


	PRODUCT TYPE	CG5BM	CW5BM	GG5BM	GW5BM	GS5BM
0	TRODUCTITE	CG3DW	CAAODIAI	GGJDIVI	GVVJDIVI	GGGBINI
	PICTURE					
	CURRENT RATING	3/6/12A	3/6/12A	16A	16A	16A




# Medical Filter


# PRODUCT TYPE CG5CM CS5CM GS5CM CG5BM PICTURE PICTURE 2/6/12/16/20 A 16/20 A 30A 3/6/12A





- DB Ser	ies gener	AL PURPOSE FIL	TERS	• • • • • • • • • • • • • • • • • • • •	
PRODUCT TYPE	BG5BM	BW5BM	CG5BM	CW5BM	CS5BM
PICTURE					
CURRENT RATING	12 A	12 A	16 A	16 A	20/30 A





Remark: Please refer safety approval of Medical Filter to individual series.